

Proportional Flow-Control Cartridges, Size 5

 Q_{max} = 22 l/min, p_{max} = 250 bar, Q_N = 20 l/min at Δp 20 bar Leak free, load compensated, two stage Series MVRPLSA-...

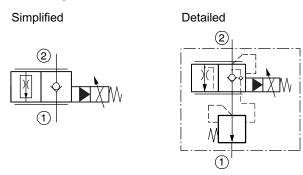


- Seat-valve shut-off from 2 → 1
- Load-independent flow rate
- · Normally closed
- Multifunction cartridge with compact design for Bucher standard cavity type AY
- Reliable operation over the whole pressure and flow range (even with high pressure differentials)
- All exposed parts with zinc-nickel plating
- High pressure wet-armature solenoids
- The slip-on coil can be rotated, and it can be replaced without opening the hydraulic envelope
- Various plug-connector systems and voltages are available
- · Can be fitted in a line-mounting body

1 Description

Series MVRPLSA... two-stage proportional flow-control cartridges are size 5, leak-free, load-compensated screw-in valves with an M22 x 1.5 mounting thread. The ingenious principle makes it possible to combine several functions in one valve. The leak-free nature is preserved thanks to the innovative design, which shuts off the main and pilot functions simultaneously and with zero leakage, while the integral pressure-compensator function enables responsive, controlled and load-independent lowering. With these flow-control cartridges, the flow rate from $2 \rightarrow 1$ can be proportionally controlled without load dependency and it is continuously variable and can be set at any desired level. Due to their responsive opening and closing characteristics,

2 Symbol



3 Technical data

General characteristics	Description, value, unit
Designation	proportional flow-control cartridge
Design	leak free, load compensated, two stage
Mounting method	screw-in cartridge M22 x 1.5
Tightening torque	50 Nm ± 10 %

Reference: 400-P-625101-EN-02

these cartridges are suitable for the smooth control of movement operations in mobile and industrial applications. This is required in lifting equipment, for example, to be able to move loads of all kinds with control and accuracy. The superior leak-free shut-off means that a raised load can be held in position with slight lowering movement. All external parts of the cartridge are zinc-nickel plated according to DIN EN ISO 19 598 and are thus suitable for use in the harshest operating environments. The slip-on coils can be replaced without opening the hydraulic envelope and can be positioned at any angle through 360°. For self-assembly, please refer to the section related data sheets.

BUCHER hydraulics

General characteristics	Description, value, unit
Size	nominal size 5 mm, cavity type AY
Weight	0.38 kg
Mounting attitude	unrestricted (preferably vertical, coil down)
Ambient temperature range	-25 °C +50 °C
MTTF _D values	150 years, see data sheet 400-P-010101-en

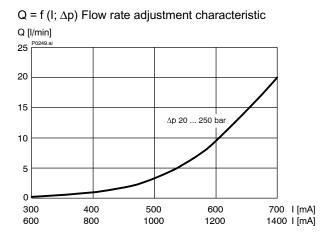
Hydraulic characteristics	Description, value, unit
Maximum operating pressure	250 bar
Maximum flow rate	22 l/min
Nominal flow rate	20 l/min at $\Delta p \ge 20$ bar
Leakage flow rate	< 0,2 cm ³ /min (max. 5 drops/min) with oil viscosity 33 mm ² /s (cSt)
Flow direction	$2 \rightarrow 1$ flow control function, see symbols $1 \rightarrow 2$ free flow
Hydraulic fluid	HL and HLP mineral oil to DIN 51 524; for other fluids, please contact BUCHER
Hydraulic fluid temperature range	-25 °C +70 °C
Viscosity range	15380 mm ² /s (cSt), recommended 20130 mm ² /s (cSt)
Minimum fluid cleanliness Cleanliness class to ISO 4406 : 1999	class 18/16/13

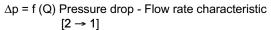
Electrical characteristics	Description, value, unit
Supply voltage	12 V DC, 24 V DC
Control current	12 V = 01400 mA, 24 V = 0760 mA
Power consumption at max. control current	max. 19 W
Coil resistance R - cold value at 20 °C - max. warm value	$\begin{array}{rrrrrrrrrrrrrrrrrrrrrrrrrrrrrrrrrrrr$
Recommended PWM frequency (dither)	150 Hz
Hysteresis with PWM	48 % I _N
Reversal error with PWM	48 % I _N
Sensitivity with PWM	< 4 % I _N
Reproducibility with PWM	< 2 % p _N
Relative duty cycle	100 %
Protection class to ISO 20 653 / EN 60 529	IP 65 / IP 67 / IP 69K, see "Ordering code" (with appropriate mating connector and proper fitting and sealing)
Electrical connection	DIN EN 175301-803, 3-pin 2 P+E (standard) for other connectors, see "Ordering code"

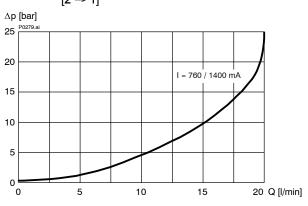


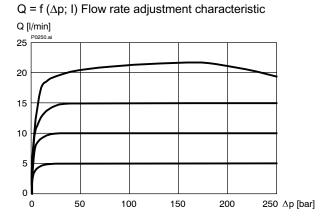
4 Performance graphs

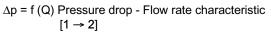
measured with oil viscosity 33 mm²/s (cSt)

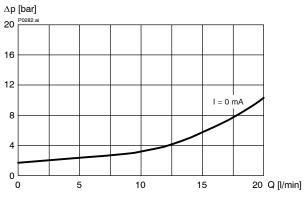














Attention:

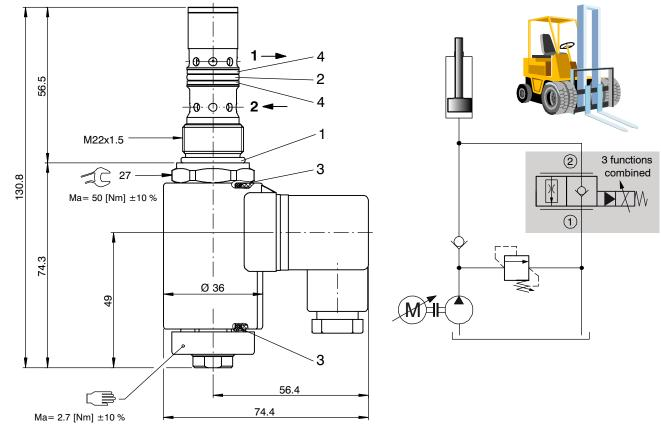
where there are large pressure differences in the flow direction $1 \rightarrow 2$, the main stage poppet will become damaged.

BUCHER hydraulics

5 Dimensions & sectional view

6 Application examples

- Lowering movements for industrial trucks that require a load-independent function with zero leakage
- Forklift trucks, lift platforms, etc.



7 Installation information

IMPORTANT!

To achieve the maximum performance rating, fit the solenoid coil as shown (with the plug pins at the bottom) and install the valve in a steel body. When fitting the cartridges, note the mounting attitude (preferably vertical, with coil down \rightarrow automatic air bleed) and use the specified tightening torque. No adjustments are necessary, since the cartridges are set in the factory.



ATTENTION!

Only qualified personnel with mechanical skills may carry out any maintenance work. Generally, the only work that should ever be undertaken is to check, and possibly replace, the seals. When changing seals, oil or grease the new seals thoroughly before fitting them.

Seal kit NBR no. DS-406-N 1)

Item	Qty.	Description	
1	1	O-ring no. 019	Ø 20,35 x 1,78 N90
2	1	O-ring no. 016	Ø 15,60 x 1,78 N90
3	2	O-ring	Ø 16,00 x 2,00 FKM
4	2	Backup ring	Ø 14,90 x 1,40 x 1,40 FI0751

IMPORTANT!

1) Seal kit with FKM (Viton) seals, no. DS-406-V



8 Ordering code

M V R L S A Q Z R G 5 20 (blank) V		$\begin{array}{c c c c c c c c c c c c c c c c c c c $
1 9	=	design stage (omit when ordering new units)
 D	=	voltage e.g. 24 (24 V)
(blank) M100	=	DIN EN 175301-803 connection with mating plug (standard, IP 65) DIN EN 175301-803 connection without mating plug
C JT IT D DT S F	= = =	Kostal plug connection (IP 65) Junior Timer radial plug connection (with protection diode, IP65) Junior Timer axial plug connection (with protection diode, IP65) Deutsch plug connection 45° DT04-2P (IP67/69K) Deutsch plug connection 45° DT04-2P (with protection diode, IP67/69K) AMP Superseal 1.5 (IP67) / Metri-Pack 150 (IP65) plug connection flying leads (500 mm)

IMPORTANT!

For projects with min. 1000 pcs/year

9 Related data sheets

Reference	(Old no.)	Description
400-P-040011	(i-32)	The form-tool hire programme
400-P-040271		Cavity type AY to Bucher standard
400-P-720231		Line-mounting body, type GAYA (G 3/8")
400-P-010101		MTTF _D values for hydraulic valves

info.ch@bucherhydraulics.com

www.bucherhydraulics.com

© 2021 by Bucher Hydraulics AG Frutigen, CH-3714 Frutigen

All rights reserved.

Data is provided for the purpose of product description only, and must not be construed as warranted characteristics in the legal sense. The information does not relieve users from the duty of conducting their own evaluations and tests. Because the products are subject to continual improvement, we reserve the right to amend the product specifications contained in this catalogue.

Classification: 430.310.330.305.310.310