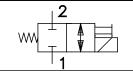
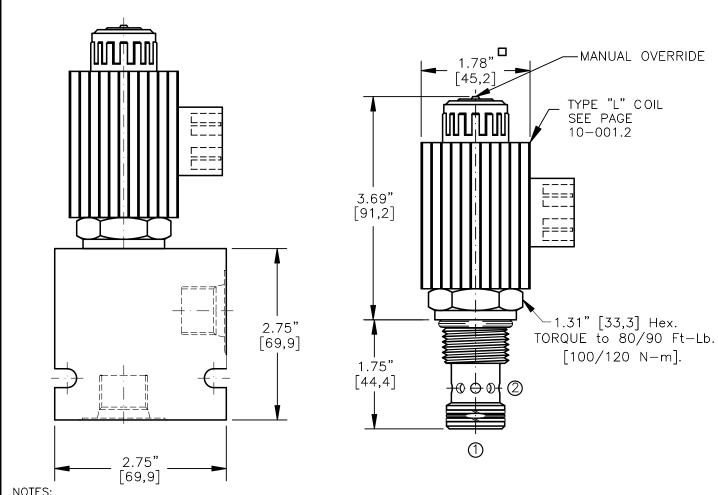
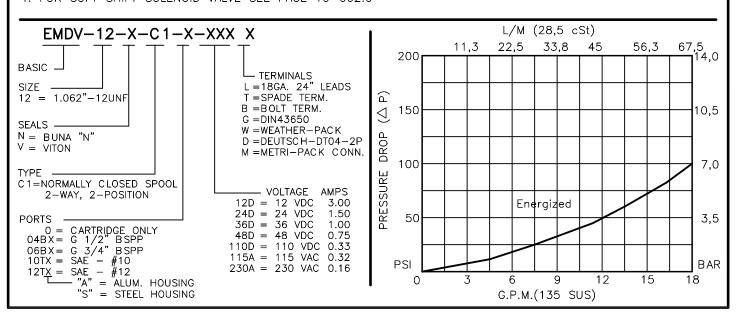


SOLENOID VALVE, NORMALLY CLOSED. DIRECT ACTING, SPOOL TYPE (2/2)





- 1. FOR ALUMINUM OR STEEL VALVE HOUSING CONFIGURATIONS SEE PAGE 0-013.1
- SOLENOIDS AVAILABLE WITH DIODES CONSULT FACTORY.
 ALL A.C. COILS ARE INTERNALLY A.C. TO D.C. RECTIFIED.
- 4. FOR SOFT SHIFT SOLENOID VALVE SEE PAGE 10-002.0





SOLENOID VALVE, NORMALLY CLOSED, DIRECT ACTING, SPOOL TYPE (2/2)

DESCRIPTION

This unit is a NORMALLY CLOSED, TWO POSITION, cartridge type, spool type, direct acting, screw in type, solenoid operated, directional control valve.

OPERATIONS

When solenoid coil is de-energized, this valve allows no flow from ports 1 to 2 or 2 to 1. When solenoid coil is energized, the spool in this valve is shifted and allows flow from ports 1 to 2 and 2 to 1.

Manual Operator Standard: Push in and hold a small plunger on top of the valve with a screw driver or a similar plunger smaller then .188" dia.

FEATURES AND BENEFITS

Continuous—duty, very low heat rise & waterproof solenoid coil. Interchangeable solenoid coils & terminations options available. Hardened precision fitted spool & sleeve provides reliable, long life. Very efficient, wet—armature solenoid core tube construction. All external carbon steel parts are plated for longer life against the elements. All cartridge valves are 100% functionally tested.



SOLENOID VALVE, NORMALLY CLOSED, DIRECT ACTING, SPOOL TYPE (2/2)

SPEC IFIC ATIONS

OPERATING PRESSURE: 5,000 PSI [350 Bar] PROOF PRESSURE: 10,000 PSI [700 Bar]

FLOW: 18.0 GPM [68 1/m] See performance chart.

INTERNAL LEAKAGE: 5 cu.in/min [82 cc/m] @ 5,000 PSI [350 Bar] VALVE HOUSINGS: 2500 PSI [175 Bar] = Aluminum - Anodized. 5000 PSI [350 Bar] = Steel - Unplated.

OIL TEMPERATURE: -40° to $+175^{\circ}$ F. $[-40^{\circ}$ to $+80^{\circ}$ C.]

AMBIENT TEMPERATURE: -40° to $+122^{\circ}$ F. $[-40^{\circ}$ to $+50^{\circ}$ C.]

Please consult factory for continuously energized or high ambient temperature application (>122° F [50°C])

OPERATING MEDIA: All general purpose hydraulic fluids such as

MIL-H-5606, SAE-#10, SAE-#20, etc.

RESPONSE TIME: First indication of change in pressure with 100% voltage supplied @ 80% of nominal flow rating.

* Pull-in: 50 ms

* Drop-Out: 50 ms

SEAL KIT: SKN-1222 Buna "N"

SKV-1222 Viton

INSTALLATION: No restrictions.

WEIGHT: 1.98 lb [.90 kg] cartridge with coil only.

VALVE CAVITY: #C1220, See Page 0-013.0.

info.el@bucherhydraulics.com

www.bucherhydraulics.com/commoncavity

© 2015 by Bucher Hydraulics, Inc., 2545 Northwest Parkway, Elgin, Illinois 60124, USA All rights reserved.

The technical information in this catalog, may contain calculated figures (for reference only) and not actual performance data for this product. Data is provided for the purpose of product description only, and must not be construed as warranted characteristics in the legal sense. The information does not relieve users from the duty of conducting their own evaluations and tests. Because the products are subject to continual improvement, we reserve the right to amend the product specifications contained in this catalogue.